







Welcome to Bailey, The Nation's Favourite.

We've been proudly hitting the road for over 75 years. Along the way, we've built hundreds of thousands of Bailey caravans and motorhomes, each of them made with one thing in mind: creating the perfect holiday.

So, no matter which of our models you choose for your home away from home, comfort, convenience and adventure are built into every one.

GO BAILEY! We can't wait to see you out there.



The Bailey story started back in 1948, when Martin Bailey designed and built the very first Bailey caravan in his South Bristol garage. His caravans soon captured the nation's growing quest for adventure, and Bailey quickly grew into the thriving, family-run business it still is today.

We've come a long way since those early days, but even with 75 years of experience now behind us we have never stopped considering how we can push the boundaries in everything we do to make us a better business. And, like you, we're always looking forward to our next adventure, of course...





The Queen's visit

As part of our 65th anniversary celebrations, we were honoured to welcome Her Majesty the late Queen Elizabeth II and His Royal Highness the late Duke of Edinburgh to meet the Bailey Team and enjoy a tour of our South Liberty Lane production facility.

Family matters

We're proudly family-run to this day, and one Because, for us, there are few greater thing hasn't changed a bit since Martin started pleasures than getting out there in a Bailey it all: let's build great motorhomes that are superb value for money and inspire more and road and good times with friends and more people to Go Bailey!

motorhome, with nothing but the open family ahead.

The best bit? Everyone's welcome in the Bailey family, even if we haven't got to know

Here's to the next 75 years of making holidays.

What goes into The Nation's Favourite?

It all started with a simple question: "Is there a better way?" Leisure vehicle design and construction hadn't moved on very much for over 30 years, until we developed Alu-Tech and changed everything.

Alu-Tech is a completely new approach to bodyshell construction. Using a unique interlocking aluminium framework to clamp the body panels together, Bailey created a shell that was so much more robust and durable than anything else.

Greater protection against the elements comes from a significant reduction in the number of external joints and fixing points, along with using timber-free components in the upper bodyshell panels. Thicker, better-insulated panels, cloaked in impact resistant GRP (Glass Reinforced Plastic), hugely improve the thermal performance of the bodyshell, for genuine four-season performance. All this, with no increase in weight or cost.

Turns out, there is a better way.

*Terms and conditions apply

Since Alu-Tech first hit the road ten years vehicles using Alu-Tech technology.



- Polystyrene core
- 2 Composite plastic extrusion
- Alu-Tech rail
- Structural fixing bracket
- Alu-Tech rail insulation
- 6 GRP (Glass reinforced plastic) outer and inner skin



3 year

transferable manufacturer's components warranty*

6 year

transferable bodyshell integrity warranty*



LIGHTWEIGHT DESIGN Alu-Tech is 10% lighter than

conventional construction methods, so they're accessible to a wider range of licence holders and offer larger payloads.

LATEST SAFETY TECHNOLOGY

Anti-lock braking system (ABS), electronic stability programme (ESP) and twin front airbags all fitted as standard.

DESIGNED TO BE DRIVEN

Latest Peugeot Boxer or Ford Transit cab powered by either 165 or 160 bhp engine.

PREMIUM BRANDED TYRES

With TPMS (tyre pressure monitoring system) for superior fuel economy and improved safety.



Truma solar panel and 90+ litre

CRASH TEST DESIGN FOR ENHANCED SAFETY Market leading safety courtesy of crash tested floor and furniture design.

We believe in more

We build every Bailey motorhome on one simple principle: with high specifications at superb value for money with no hidden extras.

Simply put, we believe in more – and know that it's the little things that go a long way. Comfort and convenience come as standard in every Bailey, but you'll also find a host of extra features to make you feel at home, wherever you choose to park up.

So it's not just your money that goes further. Our signature build quality means you and your Bailey do too.



Made in Bristol

We've been proud to call South Bristol home since 1948. Martin Bailey designed and built the first Bailey caravan in his garage, just a stone's throw from the South Liberty Lane site that now houses our 14.5-acre production facility.

We think of ourselves as one big family. Most of us live nearby and have been part of Bailey for a long time (ten years is the average length of service).

Over 500 hands make every Bailey

From our joiners and electricians, to our designers and fabricators, we have the skills, expertise and experience to build a complex range of caravans and motorhomes, all in the same plant – and all by hand.

We've invested heavily in South Liberty Lane over the last 20 years, including the UK's only mechanised assembly line, so our optimised production process is considered one of the most advanced in Europe. Quantity sits very comfortably with quality.



Tested to the limit

From desert dust to Arctic ice, we put our motorhomes through their paces, so they're at their best on the roads of Great Britain – and beyond.

Good enough simply isn't good enough. It's why we go to such great – and sometimes extreme – lengths to make sure our motorhomes can perform, whatever's thrown their way.

It's only through rigorous testing, that we're satisfied our products are ready for the road. It's why we push our vehicles harder and further, and for longer – and continually set industry performance standards.

Every new range, for example, goes through test conditions that are far in excess of what a motorhome is likely to encounter in its lifetime. Cold chamber testing goes down to -15°C, so we can work with our heating system partners, to get the best possible results in thermal insulation classification. We also put them through accelerated life tests and go to the extent of crash testing our vehicles to ensure your safety is guaranteed.

If something's not up to the job, we go back to the drawing board until it, j. before testing it rigorously to make sure it's right. That way, when our products get out there on the road, we know every single one is the best it can be.



Go anywhere, do everything

Cold chambers and crash tests are one thing, but few things beat getting out there properly.

In 2015, we took two Alu-Tech caravans on a 3,500-mile journey through the Australian Outback. During the two-week trip they stood up to everything the elements could throw at them, proving they could hold their own in even the toughest conditions.

In 2017, we embarked on another marathon endurance test; this time with two caravans and a motorhome, on a 5,000-mile trip to Northern Finland – and well inside the Arctic Circle. Conditions couldn't have been more different than the Red Centre of Australia, but once again the vehicles took everything in their stride.

The successes of these adventures really whet our appetite. So, we decided to embark on a third: 21 countries in 21 days, across two continents – without a rest. From Bristot to stanbul, we're proud to say the vehicles were more than capable and eager for more – even if we were well in need of a break.

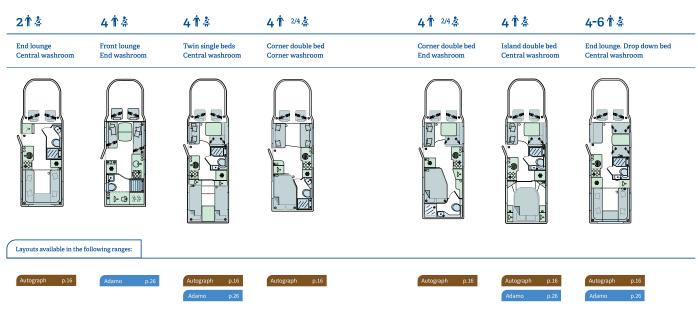


Choose your layout

Before you explore which range and model is right for you, you can narrow down your choice by berth, bed configuration, washroom placement and number of travel seats. You'll see which ranges correspond to your choices in the coloured bars beneath each layout.



Travel seats





Find your perfect Bailey online Go to baileyofbristol.co.uk/motorhomes





Autograph

ADAMO

p. 26

Style & sophistication

The best of all worlds. The Autograph range makes no compromises, marrying performance with complete comfort, to bring true luxury to even the most ambitious adventures.

Smart & spirited

Adamo is the perfect companion to every adventure. Smart design meets seamless practicality across five endlessly flexible layouts for whatever you want to throw life's way.

Weight up to 4,250kg

Weight up to 3,500kg





-	-
ADAN	10

_	Autograph	ADAMO
Peugeot 2.2 Blue HDi 165bhp engine with six speed gear box	•	
Ford 2.0 litre 160bhp engine with automatic gear box		•
Anti-lock braking system (ABS)	•	•
Electronic stability program (ESP)	•	•
Fully adjustable upholstered driver and passenger Captain's seats	•	•
DAB Radio with Bluetooth connectivity	•	•
Sat Nav system	•	
Reversing camera	•	•
Premium brand tyres with pressure sensors	•	•
16" alloy wheels	•	•
AL-KO AMC chassis	•	
Ford Transit skeletal chassis		•
Thule Omnistor wind-out awning	•	
Truma 100 watt solar panel	•	
Truma 80 watt solar panel		•
Exterior gas BBQ point	•	
High security one-key operation throughout	•	•
Status directional TV aerial	•	•
Exterior 230v socket	•	
110 Ah premium leisure battery	•	
93.5 litre external fresh water tank and 94 litre external waste water tank	•	
100 litre onboard fresh water tank and 100 litre external water tank		•
Alde programmable radiator heating system	•	
Truma Combi 4E heating system		•
Dometic 134 litre tower refrigerator and detachable full width freezer compartment*	•	
Dometic 10-series 153 litre electronic fridge freezer with universal handed door mecha	anism*	
Thetford 142 litre combined tower refrigerator with freezer compartment		•
Branded 800 watt microwave oven	•	Optional extra
Thetford K-Series combination oven and grill with electric hotplate and three gas burn	er hob •	•
USB sockets throughout	•	•




Get to know Autograph

3,500-4,250kg chassis

Autograph

With eight flexible layouts to choose from, there's a model to suit every adventure no matter who's joining you. Whichever you decide on, your Autograph is full of exquisite styling, elegant curves, polished chrome and sumptuous soft furnishings, not to mention the latest technology.

But the Autograph doesn't just look the part. Under the bonnet is a Peugeot Boxer 2.2 Blue HDi 165bhp engine, with all the performance and power you need, wherever you want to go. Now you just need to decide where.





Key features

- New fully adjustable driver and passenger seats with twin upholstered armrests
- 2 Peugeot Sat Nav system
- New 'Cadet Grey' split section loose fit drop in carpets
- 4 New high level storage pockets
- 5 New optional 'Portobello' soft furnishings (cost option)
- 6 Ergonomically shaped rear travel seats (model specific)
- Drop down kitchen worktop extension (model specific)
- 8 New standard 'Farringdon' soft furnishings
- 9 New dual finish 'Cashmere' gloss Italian design overhead curved locker doors





with concealed fixings



Autograph


































 Lined shower cubicle with bi-fold partition door and integral lighting

(model specific) 3 New Dometic reversing camera 4 Through-boot easy access large exterior storage locker (model specific)

7 New full wall headboard

(model specific)

New diamond cut style 'Graphite' 16" alloy wheels

5 'Honeycore' foam fixed bed mattress construction with stylish fabric covering (model specific) 6 New 12v directional spotlights with integral USB sockets in rear bedroom (model specific)

Bespoke motorhome bedding sets (cost option)

9 New feature control panel with USB socket

removable head rests (model specific)

11 New Dometic 10-series 153 litre electronic fridge

freezer with universal handed door mechanism

10 New curved corner back rests with





Specification























- · New 'Graphite' cab with colour coded bumpers and door handles
- New diamond cut style 'Graphite' 16" alloy wheels (except 81-6 that has 'Silver' allow wheels) with premium branded tyres with tyre
- New AL-KO low profile AMC chassis
- · New Thule Omnistor wind-out awning
- New drop down hob cover worktop in matching 'Slate Grey' marble finish
- New branded Perspex kitchen splashback with chrome detailing
- New Dometic 10 series 153 litre electronic fridge freezer with universal handed door mechanism (model specific)
- · New Dometic 134 litre tower refrigerator (model specific)

- Peugeot fully compliant Euro 6.2 Boxer Cab supplied with a three-year/100,000 mile warranty and 36 months Peugeot European assist cover
- Peugeot 2.2 Blue HDi (High Pressure Direct Injection) 165bhp engine with 6-speed manual gear box
- · LED daytime running lights

- Fully specified cab with cruise control, air
- · Remote central locking for cab and habitation door
- · Dometic reversing camera linked to Peugeot head unit
- · High level storage pockets
- · Fully adjustable upholstered driver and passenger Captain's seats with twin upholstered armrests and integrated headrests

Exterior features

- · High performance GRP skinned 'Dove Grey' and 'Glacier White' Alu-Tech bodyshell (Go to page 4 to find out more about our patented construction)
- Aero-dynamic over cab profile
- Double glazed opening sky view over cab window with blind and internal surround (model specific)
- Aerodynamically profiled double glazed Polyplastic opening windows throughout
- Pleated flyscreens and blinds to all principal windows
- Midi and mini Heki rooflights located throughout the habitation area
- · Rear bumper and light pillars with LED road lights
- Rear sequential indicators
- · Door step with non-slip mat

- conditioning, driver and front passenger airbags, electric cab windows and heated wing mirrors
- pleated full length door flyscreen Peugeot Sat Nav system
 - retaining clips
 - · Centrally mounted exterior gas locker compartment · Underbed storage area (model specific)

 - · Co-ordinating graphics scheme

Living room

- · Bailey 'Mendip Ash' furniture finish · Dual finish 'Cashmere' gloss Italian design overhead curved locker doors with 'Grey' textured contrasting stripe
- Structural locker dividers with greater load bearing capacity
- dedicated storage (model specific)
- dedicated storage (model specific)
- · Drop in tables for easy bed make up (model specific)
- · Single raised floor for either front or rear lounges
- · Drop down flaps on front bed box fascias

- · Dometic slimline flush fit habitation door with window, blind and bin plus a gas-strut assisted mechanism for smooth operation and Dometic
- Hartal exterior doors featuring flush fit double seals, heavy duty handles, compression locks and

- · Through-boot easy access large exterior storage on all end-lounge and end-bedroom models

- 'Slate Grey' marble finish freestanding table with
- · 'Slate Grey' marble finish wall-mounted table with

- (model specific)

- · Domestic style sofa seating featuring premium quality fabrics and sprung seat bases for enhanced comfort · Curved corner back rests with removable head
- rests (model specific) Upholstered bulkhead in front lounges
- (model specific)
- · Standard 'Farringdon' soft furnishings with fully lined co-ordinating curtains and four large square scatter cushions
- · Optional 'Portobello' soft furnishings with fully lined co-ordinating curtains and four large square scatter cushions
- Pouches with integrated speakers in rear lounges (model specific)
- · Illuminated entrance grab handle for ease of access in and out of the motorhome
- · 'Cadet Grey' split section loose fit drop in carpets

Entertainment

- · Status 550 telescopic directional digital
- · Vision Plus satellite connection provision
- Pre-wired for satellite (Retailer fit)
- · TV stations with 230v, 12v and aerial sockets in front and rear (model specific)
- Swivel and tilt TV bracket (model specific)
- · Two front and two rear speakers (model specific)
- · Pre-wired for WiFi (Retailer fit)

Bedroom

- · Fixed single and double beds with aluminium frames and gas strut assisted opening mechanism (model specific)
- Deep-fill bed boxes with enhanced storage capacity
 Lined shower cubicle with bi-fold partition door (model specific)
- · Ceiling-mounted mechanically operated Alu-Line transverse drop down double bed with sprung base (model specific)
- and stylish fabric covering (model specific)

Kitchen features

- 'Slate Grey' marble finish kitchen workton laminate
- · 'Cashmere' satin finish kitchen drawer fascias with soft-close drawers and handles
- · Kitchen glass splashguard (model specific)
- fixings, swan-neck mixer tap, washing up bowl and drainer

- three gas burners

- · 'Honeycore' foam fixed bed mattress construction
- · Full wall headboard (model specific)

- Drop down kitchen worktop extension (model specific)
- · Stainless steel round kitchen sink with concealed
- · Branded 800 watt microwave oven · Thetford K-Series combined oven, grill and hob
- with electronic ignition and flame failure device · Thetford dual-fuel hob with electric hotplate and

Bathroom features

- · 'Slate Grey' marble finish washroon workton laminate
- · Satin finish locker doors and vanity units in washroom
- · Ceiling-mounted pull down hanging rail on
- Countertop inset washroom hand basin with
- · Thetford 12v electric flush toilet with removable cassette on wheels

- Electrical
- Truma 100 watt solar panel Exterior 230v socket
- · Branded 110 ampere/hour premium leisure battery
- · 230v power supply with up to six interior sockets
- · Twin flexible reading lights with integral USB sockets · 12v directional spotlights with integral USB
- sockets in rear bedrooms and rear lounges (model specific)
- · Feature control panel with USB socket
- · Floor lighting to highlight step
- · Additional ambient over locker lighting · Additional low level task lighting

Heating and plumbing

- · Alde Hydronic Compact 3020 programmable radiator heating system with combined water heating
- Touch screen user-friendly control panel Dual fuel 3.4Kw gas and 3Kw electric
- power sources
- Programmable daily timer Panel radiator in washroom
- Panel radiator in living area (model specific)
- · 93.5 litre external insulated fresh water tank with frost heater, baffles and level sensor
- · 94 litre external waste water tank with baffles and level sensor (NOT insulated)
- Whale Agua smart II on-board water nump with Aquasource 'lay flat' filling pipe
- · Exterior gas BBO point
- · Pressurised hot and cold fresh water system and self-priming pump

Safety and security

- Crash tested vehicle design featuring reinforced floors and strengthened furniture to enhance
- passenger safety · 'Fix and Go' tyre repair kit

Warranty

- · Supplied with a six-year transferable bodyshell integrity warranty and a three-year transferable manufacturer's warranty*
- Four-year transferable extension to bodyshell integrity warranty (making ten years in total) and/or three-year transferable extension to manufacturer's warranty (making six years in total)

available as cost options*

- Optional extras
- · New optional 'Portobello' soft furnishings Bespoke motorhome bedding sets to co-ordinate
- with soft furnishings (model specific) · AL-KO chassis mounted spare wheel carrier and

spare wheel (steel spare wheel)



Designated Travelling Seats 2

Berths

Overall Body Length

Overall Cab Width

Overall Height

Tyre Sizes

MTPLM

MRO

Fitted Awning Length

Total User Payload

Overall Habitation Width

2 4

6.965m/22'10"

2.489m/8'2"

2.422m/7'11"

2.710m/8'11"

225/75R 16CP

3500kg

2993kg

507kg

4m

Designated Travelling Seats 2

74-2

Berths

Overall Body Length

Overall Habitation Width

Fitted Awning Length

Total User Payload

Overall Cab Width'

Overall Height

Tyre Sizes

Bed Sizes

Rear Double[†]

2.04m x 1.88m (6'8" x 6'2") Front Double¹

MTPLM

MRO

7.368m/24'2"

2.489m/8'2"

2.422m/7'11"

2.710m/8'11"

225/75R 16CP

4m

3500kg

3014kg

486kg

7.368m/24'2"

2.489m/8'2"

2.422m/7'11"

2.710m/8'11"

225/75R 16CF

4m

3500kg

3055kg

445kg

Designated Travelling Seats 4

Berths

Overall Body Length

Overall Cab Width

Fitted Awning Length

Total User Payload

Overall Height

Tyre Sizes

Bed Sizes

2.07m x 1.33m (6'10" x 4'4") Front Double'

1.89m x 1.32m (6'2" x 4'4") Rear Double¹

MTPLM

MRO

Overall Habitation Width

79-2F

Tyre Sizes

Total User Payload

MTPLM

MRO

Designated Travelling Seats 2 Berths Overall Body Length 7.931m/26'0" Overall Cab Width 2.489m/8'2" Overall Habitation Width' Overall Height

2.422m/7'11" 2.710m/8'11" 4.5m 225/75R 16CP 3850kg 3070kg

Fitted Awning Length 780kg

2 4





	Bed Sizes	
2.14m x 1.33m (7'0" x 4'4")	Front Double ¹	2.07m x 1.33m (6'9" x 4'4")
1.89m x 1.32m (6'2" x 4'4")	Rear Double [†]	1.91m x 1.29m (6'3" x 4'3")



Bed Sizes

Rear Double¹











79-4F	44	79-41	4.4	79-4T	4.4	81-6	6#
Designated Travelling Seats	4	Designated Travelling Seats	4	Designated Travelling Seats	4	Designated Travelling Seats	6
Berths	4	Berths	4	Berths	4	Berths	6
Overall Body Length	7.931m/26'0"	Overall Body Length	7.931m/26'0"	Overall Body Length	7.931m/26'0"	Overall Body Length	8.120m/26'8"
Overall Cab Width*	2.489m/8'2"	Overall Cab Width	2.489m/8'2"	Overall Cab Width*	2.489m/8'2"	Overall Cab Width	2.489m/8'2"
Overall Habitation Width	2.422m/7'11"						
Overall Height	2.710m/8'11"	Overall Height	2.710m/8'11"	Overall Height	2.710m/8'11"	Overall Height	2.833m/9'4"
Fitted Awning Length	4.5m						
Tyre Sizes	225/75R 16CP						
MTPLM	3850kg	MTPLM	3850kg	MTPLM	3850kg	MTPLM	4250kg
MRO	3151kg	MRO	3233kg	MRO	3276kg	MRO	3400kg
Total User Payload	699kg	Total User Payload	617kg	Total User Payload	574kg	Total User Payload	850kg
This a			41 87 141	*	- ·	*	







-	







Bed Sizes		Bed Sizes		Bed Sizes
Front Double ¹	2.14m x 1.33m (7'0" x 4'4")	Front Double ¹	2.17m x 1.42m (7'1" x 4'8")	Front Double
Rear Double†	1.91m x 1.29m (6'3" x 4'3")	Rear Double [†]	1.87m x 1.45m (6'2" x 4'9")	N/S Rear Sin
				O/S Rear Sing



:S		Bed Sizes	
ble†	2.17m x 1.32m (7°1" x 4°4")	Front Double ¹	1.85m x 1.05m (6'1" x 3'5")
Single ¹	1.95m x 0.72m (6'5" x 2'4")	Rear Double [†]	2.05m x 1.84m (6'9" x 6'0")
Single ¹	1.86m x 0.72m (6'1" x 2'4")	Drop Down Double""	2.11m x 1.37m (6'11" x 4'6")

Compare Autograph online Go to baileyofbristol.co.uk/compare-autograph



Get to know Adamo

Adamo is the perfect companion to every adventure. Smart design meets seamless practicality across five endlessly flexible layouts for whatever you want to throw life's way

5 models

4 travel seats


3,500kg chassis

ADAMO

Cleverly designed to be as versatile as possible the Adamo range is ideal for a spontaneous escape or that long planned roadtrip.

Its standard specification offers everything you'd expect from a fully functional and hard-working motorhome. Adamo is built on a Ford chassis and cab, with automatic transmission for an easy drive, and features generous external garage space (model specific) to transport and store whatever your adventure requires.

And with all five models complete with flexilounges and fitted with four travel seats, there is plenty of space for everyone.





Key features

- Fully adjustable upholstered driver and passenger Captain's seats with twin upholstered armrests and integrated headrests
- 2 Flexi lounge featuring twin Aguti convertible travelling seats
- Multi-directional and multi-angled slide out TV bracket (model specific)
- 4 Standard 'Odyssey' soft furnishings supplied with four scatter cushions



lamo

Model 69-4









ADAMO











- 3 Drop down kitchen worktop extension
- 4 Thetford 'K-Series' combined oven, grill and hob with electronic ignition and flame failure device
- 5 Headboard with LED lighting strip (model specific)
- 6 Bespoke motorhome bedding set (cost option)
- 7 Easy to operate electric-powered three position drop down beds (model specific)
- 8 New drop down hob cover







1



- 9 Ford 2.0 litre 160bhp engine with automatic gearbox
- Vanity cupboard with mirrored door and toothbrush holder
- Countertop mounted washroom hand basin with swan neck ceramic ball mixer tap
- Electrical pedestal table with multi directional swivel 'Nebula Silver' finish top and telescopic leg
- New Vision Track reversing camera with mirror mounted monitor

















Large garage exterior storage with 230v and 12v socket power supply, up to six lashing rings and heating outlet

16 New concertina windscreen and side window blinds































· Thetford 12v electric flush toilet with removable

· Centrally located 230v inlet, PDU, cab link and

230v power supply with up to four interior sockets

12v ambient and task light fittings throughout

· Flexible reading lights with integral USB sockets

· Electrical control panel with USB socket

· Low level lighting to highlight steps









ADAMO

- · Ford Transit Cab supplied with a three-year/ 100,000 mile warranty and 36 months UK cover · Ford 2.0 litre 160bhp engine with
- automatic gearbox
- 'Metallic Silver' cab with colour coded bumpers · 'Silver' 16" alloy wheels with premium branded
- tyres with tyre pressure sensor
- · Daytime running lights
- · Fully specified cab with cruise control. air conditioning, driver and front passenger airbags, electric cab windows and power heated wing mirrors
- · Automatic headlights
- · Rain sensing windscreen wipers
- · Remote central locking for cab and habitation door
- New concerting windscreen and side window blinds
- · Integrated radio with Bluetooth connectivity steering wheel radio controls and cab aerial
- · New Vision Track reversing camera with mirror mounted monitor
- · High level storage pockets
- · Fully adjustable upholstered driver and passenger Captain's seats with twin upholstered armrests and integrated headrests

Exterior features

- · High performance GRP skinned 'Glacier White' Alu-Tech bodyshell (go to page 4 to find out more about our patented construction)
- Ford Transit skeletal chassis
- · New AL-KO chassis extensions prepared for optional towbar fitment
- · Aero-dynamic over cab profile
- · Double glazed opening sky view over cab window
- with blind and internal surround · Aerodynamically profiled double glazed
- Polyplastic opening windows throughout · Pleated flyscreens and blinds to all
- principal windows
- Midi and mini Heki rooflights located throughout the habitation area
- · Automotive style light clusters in low profile
- · External dog lashing point
- New Hartal flush fit habitation door with window blind, waste bin, umbrella holder (umbrella not included) and pleated full length door flyscreen
- · Door step with non-slip mat
- · Hartal exterior storage locker doors featuring double seals, heavy duty handles, compression locks and retaining clips
- · Centrally mounted exterior gas locker compartment with space for two 11kg refillable gas bottles or one 11kg and one 6kg refillable gas bottles (model specific)

- Heating outlet
- Up to six floor mounted lashing rings
- garage storage (model specific)
- (model specific)

- incorporating ISOFIX Electrical pedestal table with multi-
- directional swivel 'Nebula Silver' finish top and telescopic leg
- quality fabrics and high density foam filling

- bearing capacity · Entrance storage unit completed with pocket,
- Standard 'Odyssey' soft furnishings supplied with

· Large garage exterior storage featuring:

- 230v and 12v power supply
- Interior sliding door access into exterior
- Hanging rail with drainage for wet items

- Living room
- · Flexi-lounge featuring:
- New Twin Aguti convertible travelling seats
- Domestic style sofa seating featuring premium
- with matching removable arm rest bolsters Bailey 'Mendip Ash', 'Lana Grey' and 'Anthracite'
- Locker doors with dark chrome contrasting trim
- Structural locker dividers with greater load
- hooks and illuminated entrance grab handle for ease of access in and out of the motorhome (model specific)
- four scatter cushions

- · Contrasting fabric window surrounds
- · 'Dove Grey' split section loose fit drop in carpets

Entertainment

- · Status 550 telescopic directional digital television aerial
- · Up to two TV stations with 230v, 12v and aprial sockets
- Multi-directional and multi-angled slide out TV bracket (model specific)
- · Pre-wired for WiFi (Retailer fit)

Bedroom

- · Easy to operate electric-powered three position drop down beds (model specific)
- Fixed bed with slide out aluminium frame (model specific)
- · Foam fixed bed mattress construction with stylish fabric covering
- Full wall headboard with LED lighting strip
- · Sheer panel curtains in bedroom and rear lounge areas (model specific)
- (model specific)
- · Dual shaped wardrobes to maximise fixed bed size including mattress height storage cubby holes (model specific)

Kitchen features

- · 'Nebula Silver' finish kitchen worktop laminate
- · Drop down kitchen worktop extension
- · Splash proof retractable blind for kitchen window
- Stainless steel large round kitchen sink with
- with freezer compartment
- with electronic ignition and flame failure device

Bathroom features

- · 'Nebula Silver' finish washroom worktop laminate with matching splashback
- · Vanity cupboard with mirrored door and toothbrush holder
- · Large upper wardrobe with hanging rail, shelves and mirrored doors (model specific)
- · Gloss white shower cubicle with bi-fold partition door (model specific) and illuminated 'Carbon' shower plinth
- · Ceiling mounted pull down hanging rail
- · Countertop mounted washroom hand basin with swan neck ceramic ball mixer tap

- · New drop down hob cover
- with 'Nebula Silver' finish window surround
- concealed fixings and mixer tap · Thetford 141 litre combined tower refrigerator
- · Thetford 'K-Series' combined oven, grill and hob
- · Thetford dual-fuel hob with electric hotplate and three gas burners

Heating and plumbing

cassette on wheels

· Truma 80watt solar panel

solar panel connection box

Electrical

- Truma combi 4E heating system with
- combined water and room heating
- · User-friendly digital control panel with adjustable fan and water boost functions · Dual fuel 4kw gas and 1.8kw electric
- power sources · 100 litre inboard fresh water tank with
- level sensor · 100 litre external waste water tank with
- · Whale electric submersible water pump · Pressurised hot and cold fresh water system and self-priming pump

Safety and security

- · Crash tested vehicle design featuring reinforced floors and strengthened furniture to enhance passenger safety
- · 'Fix and Go' tyre repair kit

Warranty

- · Supplied with a six-year transferable bodyshell integrity warranty and a three-year transferable manufacturer's warranty*
- · Four-year transferable extension to bodyshell integrity warranty (making ten years in total) and/or three-year transferable extension to manufacturer's warranty (making six years in total) available as cost options*
- · *Terms and conditions apply. Please visit baileyofbristol.co.uk/warranties-servicing for more information

"Terms and conditions apply.
Please visit baileyofbristol.co.uk/warranties-servicing for more information.

· Bespoke motorhome bedding set to co-ordinate

- with soft furnishings (model specific) Accessories · Cab Protection Pack - including:
- Mirror protectors

Optional extras

- Headlight protectors
- Rubber floor mats Kitchen Pack - including:
- Washing up bowl - Fitted drainer - Fitted chopping board
- Cutlery tray (model specific) . Microwave Kit - Dometic microwave with
- matching front panel and base Additional bed pack for 75-4DL
 - Rear and front bed kits turn the motorhome into six or eight berths



ADAMO

Designated Travelling Seats

Overall Body Length

Overall Cab Width

Total User Payload

Overall Height

Tyre Sizes

MTPLM

MRO

Overall Habitation Width*

Berths

2 315m/7'7" Overall Height 2.849m/9'5" 235/65R 16 C Tyre Sizes MTPLM 3500kg 3500kg 3090kg 2949kg Total User Payload 410kg

75-4I

Designated Travelling Seats Berths Overall Body Length 7.485m/24'7' Overall Cab Width 2.379m/7'10" Overall Habitation Width* 2.315m/7'7" Overall Height 2.849m/9°4" Tyre Sizes 235/65R 16 C MTPLM 3500kg MRO 3142kg

Total User Payload

44 75-4T 44 Designated Travelling Seats Berths 7.485m/24'7" Overall Body Length

> Overall Cab Width* 2.379m/7'10" Overall Habitation Width* 2.315m/7'7" Overall Height 2.849m/9'5" 235/65R 16 C Tyre Sizes MTPLM 3500kg MRO 3156kg Total User Payload 344kg



358kg





Bed Sizes Red Sizes

2.379m/7'10"

2.22m x 1.295m (7'3" x 4'3") Front Double! Front Double¹

2.22m x 1.295m (7'3" x 4'3") Front Double'

Red Sizes

Red Sizes 2.22m x 1.205m (7'3" x 3'11") Front Drop Down Double[†] 2.22m x 1.205m (7'3" x 3'11") 1.85m x 1.59m (6'1" x 5'3") Near Side Rear Single[†] 1.85m x 0.839m (6'1" x 2'9") Off Side Rear Single' 1.815m x 0.805m (5'11" x 2'8")

White weights the MD (again is the weight of the value monthness place as diseases for the drive OND of fire fact law specify of dissertials behalt in exponent:

**THE MD is declarated with the first volute trace they pu





44

75-4DL

Designated Travelling Seats Berths Overall Body Length Overall Cab Width 2.379m/7'10" Overall Habitation Width* 2 315m/7'7" Overall Height 2.849m/9'4" Tyre Sizes 235/65R 16 C MTPLM 3500kg MRO 3160kg Total User Payload 340kg





Bed Sizes

Front Drop Down Double' 1.84m x 1.35m (6'1" x 4'5") Discover 25,000+ Bailey parts and accessories Rear Drop Down Double[†] 1.84m x 1.35m (6'1" x 4'5")



Make the most of your motorhome with accessories and packs made for the Adamo by PRIMA Leisure.

Kitchen pack

Maximise workspace with clever, space-saving kitchen accessories. Pack includes fitted bowl, draining board, stackable chopping board, and cutlery tray (model specific).

Microwave kit

Get quick and convenient hot meals with a Dometic microwave pack, complete with custom-made flush-fitting kit for a discreet and stylish finish.

Cab protection pack

Keep your cab looking like new with wingmirror protectors, headlight protectors and fitted rubber mats.

available through primaleisure.com or through your local Bailey Retailer.









Exceptional aftersales and accessories

Once you're the proud owner of a Bailey motorhome, we want you to get the very best out of it. So, whether you're adding some finishing touches to really make it your own or tracking down a tricky-to-find part, the PRIMA team of caravanners, motorhomers, campers and outdoor enthusiasts is here to help – and proud to offer you exceptional aftersales service.

With over 25,000 products, the PRIMA online shop has everything you need. Search by wehicle make and model, and browse our expanded category range. In-stock items are dispatched on the same day with thousands of original parts available to order.

We look forward to helping you 'Go Bailey'.





























Where to buy your Bailey

The next step is to find out a little bit more. We have a network of approved Retailers across the country, who we choose to work with because of their expertise. And, like us, they love to get out there and Go Bailey! themselves.

Once you've found your Retailer, you can explore the ranges and models first-hand, along with pre-owned Balley motorhomes.*
Book a test drive and find out which one is 'the one.' The Retailer will be on hand to guide you through your decision and will be happy to talk through finance options, if you need them.

The Bailey warranty

Your new Bailey comes with the peace of mind of our manufacturer's warranty. Your motorhome's bodyshell is covered with a six-year integrity warranty, while other parts and components are covered for up to three years.**

"Subject to availability.
""Tarms and conditions apply Please refer to baileur/fivistol on uk for more details







Once you're out on the road with your Bailey, you're already part of an exclusive club. So why not go one step further and join the real thing?

The Bailey Owners Club is here to help you get the most from your Bailey caravan or motorhome. Completely independent from Bailey of Bristol, there are members all over the world – and there's even a 'Little Bees' club for younger caravanners and motorhomers.

Membership is full of benefits. You'll be invited to weekend events and rallies across the UK, often at exclusive venues, while enjoying discounts on longer holidays in the UK and abroad – as well as online discounts at PRIMA Leisure, of course. You'll even have the chance to come and tour the Bailey factory, and meet the people behind Bailey.





Join our community









baileyofbristol.co.uk



This brochure does not constitute an offer by Bailey Caravans Ltd (Bailey). Bailey reserves the right to alter specifications and prices as market and supply conditions demand. Your Bailey retailer will confirm all specification details prior to you making your purchasing decision. E. & O. E. Bailey retailers sell our products of their own choice and not as agents of Bailey. Accordingly they have no authority to bind Bailey or to make any representation or undertaking whatsoever on behalf of Bailey. All household items illustrated in this brochure are used to enhance photography and are for display purposes only. They are not supplied with your motorhome. Photographic colour reproduction is subject to the limitations of the production process. Printed October 2022.

Designed and produced by: saintnicks

Photography: Alan Bond Gavin Kaps, Osprey Imagery

Photography locations:

Autograph: Bath Caravan Park, Bath, Somerset
www.bathcaravanpark.com
Bath Spa University, Bath, Somerset
www.bathspa.ac.uk
Adamo: Lyndor CL, Hole-in-the-wall, Ross-on-Wye

www.lyndorcl.co.uk